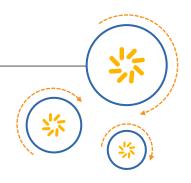


RF360 Europe GmbH

A Qualcomm - TDK Joint Venture



SAW Components

SAW Duplexer

LTE Band 17

Series/type: B8628

Ordering code: B39741B8628P810

Date: May 19, 2015

Version: 2.2

RF360 products mentioned within this document are offered by RF360 Europe GmbH and other subsidiaries of RF360 Holdings Singapore Pte. Ltd. (collectively, the "RF360 Subsidiaries"). RF360 Holdings Singapore Pte. Ltd. is a joint venture of Qualcomm Global Trading Pte. Ltd. and EPCOS AG. References in this documentation to EPCOS AG should properly reference, and shall be read to reference, the RF360 Subsidiaries.

RF360 Europe GmbH, Anzinger Str. 13, München, Germany

© 2016 RF360 Europe GmbH and/or its affiliated companies. All rights reserved.

These materials, including the information contained herein, may be used only for informational purposes by the customer. The RF360 Subsidiaries assume no responsibility for errors or omissions in these materials or the information contained herein. The RF360 Subsidiaries reserve the right to make changes to the product(s) or information contained herein without notice. The materials and information are provided on an AS IS basis, and the RF360 Subsidiaries assume no liability and make no warranty or representation, either expressed or implied, with respect to the materials, or any output or results based on the use, application, or evaluation of such materials, including, without limitation, with respect to the non-infringement of trademarks, patents, copyrights or any other intellectual property rights or other rights of third parties.

No use of this documentation or any information contained herein grants any license, whether express, implied, by estoppel or otherwise, to any intellectual property rights, including, without limitation, to any patents owned by QUALCOMM Incorporated or any of its subsidiaries.

Not to be used, copied, reproduced, or modified in whole or in part, nor its contents revealed in any manner to others without the express written permission of RF360 Europe GmbH.

Qualcomm and Qualcomm RF360 are trademarks of Qualcomm Incorporated, registered in the United States and other countries. RF360 is a trademark of Qualcomm Incorporated. Other product and brand names may be trademarks or registered trademarks of their respective owners.

This technical data may be subject to U.S. and international export, re-export, or transfer ("export") laws. Diversion contrary to U.S. and international law is strictly prohibited.



SAW Duplexer LTE Band 17

Series/type: B8628

Ordering code: B39741B8628P810

Date: May 19, 2015

Version: 2.2

© EPCOS AG 2015. Reproduction, publication and dissemination of this data sheet, enclosures hereto and the information contained therein without EPCOS' prior express consent is prohibited.

EPCOS AG is a TDK Group Company.



B8628

SAW Duplexer 710.0 / 740.0 MHz

Data sheet



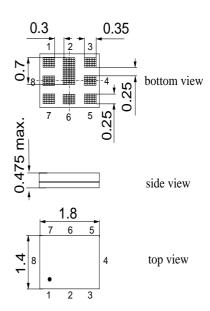
Application

- Low-loss SAW duplexer for mobile telephone LTE Band 17 systems
- High attenuation
- Low amplitude ripple
- Usable passband 12 MHz
- Single-ended duplexer
- Very small size and low height



Features

- Package size 1.8 * 1.4 mm²
- Package height: maximum 0.475 mm
- RoHS compatible
- Package for Surface Mount Technology (SMT)
- Ni, Au-plated terminals
- Electrostatic Sensitive Device (ESD)
- Moisture Sensitivity Level 3



Pin configuration

- 3 Tx input1 Rx output6 Antenna
- 2, 4, 5, 7, 8 To be grounded



B8628

SAW Duplexer 710.0 / 740.0 MHz

Data sheet

Characteristics

Temperature range for specification: $T = -20 \,^{\circ}\text{C} \text{ to } +90 \,^{\circ}\text{C}$

TX terminating impedance: $Z_{Tx} =$ 50Ω

 $Z_{Ant} = Z_{Rx} =$ 50 Ω \parallel 15 nH ANT terminating impedance:

RX teminating impedance: 50Ω

			B8628		
Characteristics Tx-Antenna			typ. @ 25 °C	max.	
Center frequency	f _c	-	710	-	MHz
Maximum insertion attenuation 704.34 715.66 MH	α Hz	_	1.6	2.3	dB
Amplitude ripple (p-p) 704.34 715.66 MF	$\Delta lpha$ Hz	-	0.5	1.1	dB
Input VSWR (Tx port) 704.0 716.0 MF	Нz	_	1.4	2.0	
Output VSWR (Ant Port) 704.0 716.0 MH	Ηz	-	1.5	2.0	



SAW Duplexer 710.0 / 740.0 MHz

Data sheet

SMD

Characteristics

Temperature range for specification: $T = -20 \degree C \text{ to } +90 \degree C$

TX terminating impedance: $Z_{Tx} =$ 50Ω

 $Z_{Ant} = Z_{Rx} =$ 50 Ω \parallel 15 nH ANT terminating impedance:

RX teminating impedance: $50\,\Omega$

				B8628		
Characteristics Tx-Antenn	а		min.	typ. @ 25 °C	max.	
Absolute attenuation		α				
10.0	692.0 M	Hz	35	44	-	dB
692.0	698.0 M	Hz	2	8	-	dB
722.0	728.0 M	Hz	71)	15	-	dB
729.0	734.0 M	Hz	18	34	-	dB
734.0	746.0 M	Hz	45	62	-	dB
746.0	768.0 M	Hz	35	46	-	dB
768.0	805.0 M	Hz	30	43	-	dB
869.0	894.0 M	Hz	30	43	-	dB
1408.0	1432.0 M	Hz	35	52	-	dB
1559.0 <i>1</i>	1607.0 M	Hz	50	56	-	dB
1805.0	1880.0 M	Hz	35	51	-	dB
1930.0	1990.0 M	Hz	45	49	-	dB
2110.0 2	2155.0 M	Hz	42	46	-	dB
2155.0 2	2170.0 M	Hz	42	46	-	dB
2400.0 2	2497.0 M	Hz	35	44	-	dB
2816.0 2	2864.0 M	Hz	35	41	-	dB
4900.0 5	5850.0 M	Hz	10	16	-	dB

¹⁾ Absolute mean attenuation: Integrated value of attenuation (linear scale) over specified band



B8628

SAW Duplexer 710.0 / 740.0 MHz

Data sheet

Characteristics

Temperature range for specification: $T = -20^{\circ}C \text{ to } +90^{\circ}C$

TX terminating impedance: $Z_{Tx} =$ 50Ω

 $Z_{Ant} = Z_{Rx} =$ $50\,\Omega\,\parallel$ 15nH ANT terminating impedance:

RX teminating impedance: 50Ω

				B8628		
Characteristics Antenna-Rx			min.	typ. @ 25 °C	max.	
Center frequency		f _c	-	740	-	MHz
Maximum insertion attenuation	1	α				
734.34	745.66 MHz		-	1.8	2.3	dB
Amplitude ripple (p-p)		$\Delta \alpha$				
734.34	745.66 MHz		-	0.6	1.1	dB
Input VSWR (Ant port)						
734.0	746.0 MHz		-	1.5	2.0	
Output VSWR (Rx Port)						
734.0	746.0 MHz		-	1.5	2.0	
Absolute attenuation		α				
10.0	704.0 MHz		40	57	-	dB
704.0	716.0 MHz		50	65	-	dB
716.0	724.0 MHz		32	45	-	dB
724.0	726.5 MHz		18	30	-	dB
726.5	728.0 MHz		10	20	-	dB
777.0	793.0 MHz		35	40	-	dB
793.0	805.0 MHz		35	42	-	dB
805.0 4	000.0 MHz		40	45	-	dB
4000.0 6	000.0 MHz		27	32	-	dB



B8628

SAW Duplexer 710.0 / 740.0 MHz

Data sheet

SMD

Characteristics

Temperature range for specification: $T = -20 \degree C \text{ to } +90 \degree C$

TX terminating impedance: $Z_{Tx} =$ 50Ω

 $Z_{Ant} = Z_{Rx} =$ $50\,\Omega\,\parallel$ 15nH ANT terminating impedance:

RX teminating impedance: 50Ω

							B8628		
Characteris	stics Tx-R	(min.	typ. @ 25 °C	max.	
Isolation					α				
	704.0		716.0	MHz		60	65	-	dB
	734.0		746.0	MHz		58	63	-	dB
	1408.0		1432.0	MHz		30	58	-	dB
	2112.0		2148.0	MHz		30	52	-	dB
	2816.0		2864.0	MHz		30	50	-	dB

Maximum Ratings

Storage temperature range	T _{stg}	-40/+85	°C	
DC voltage	V_{DC}	5	V	
ESD voltage	V_{ESD}	100 ¹⁾	V	machine model, 1 pulse
Input power at Tx Port				
704.0716.0 MHz	P_{in}	29	dBm	continuous wave
elsewhere	P_{in}	10	dBm	55 °C, 5000h

¹⁾ According to JESD22-A115A (machine model), 1 negative and 1 positive pulses.

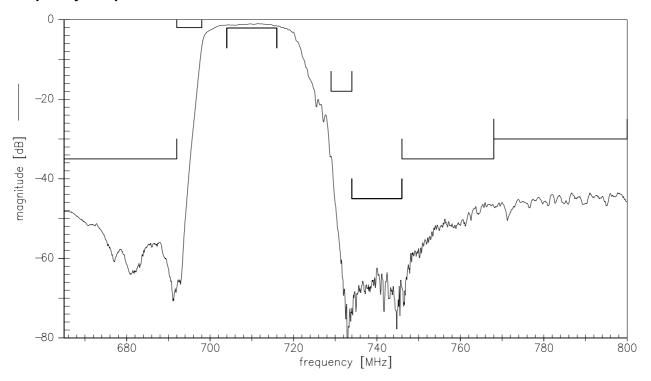


SAW Components B8628
SAW Duplexer 710.0 / 740.0 MHz

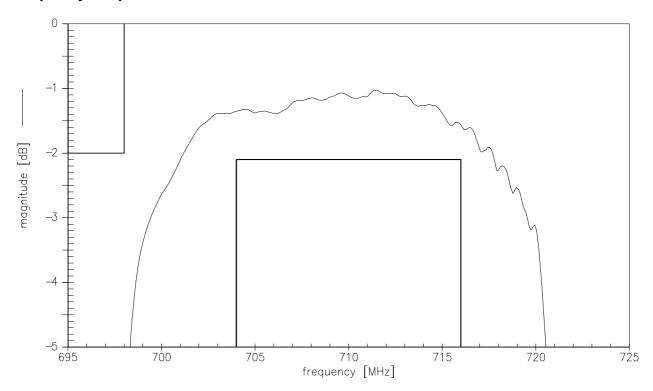
Data sheet



Frequency Response TX-ANT Narrow Band



Frequency Response TX-ANT Bandwidth

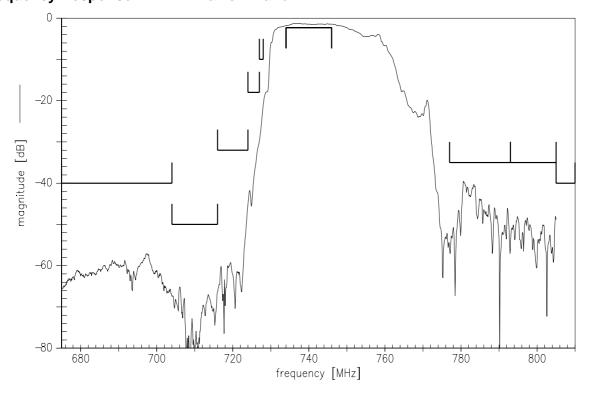




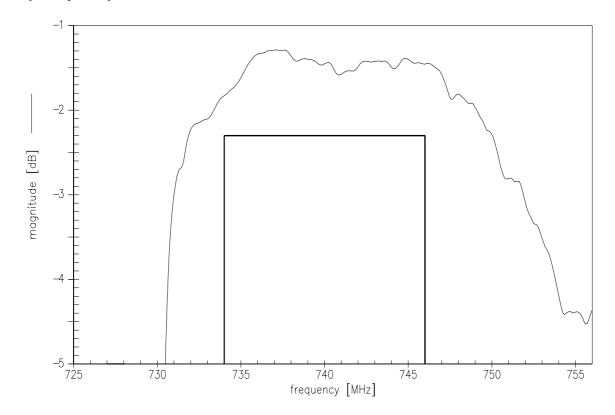
SAW Duplexer 710.0 / 740.0 MHz



Frequency Response ANT-RX Narrow Band



Frequency Response ANT-RX Bandwidth





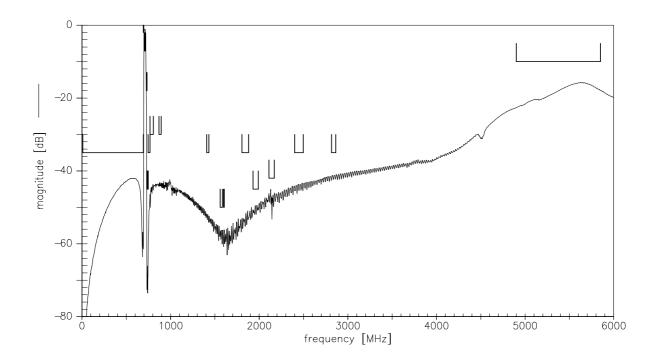
SAW Components

SAW Duplexer

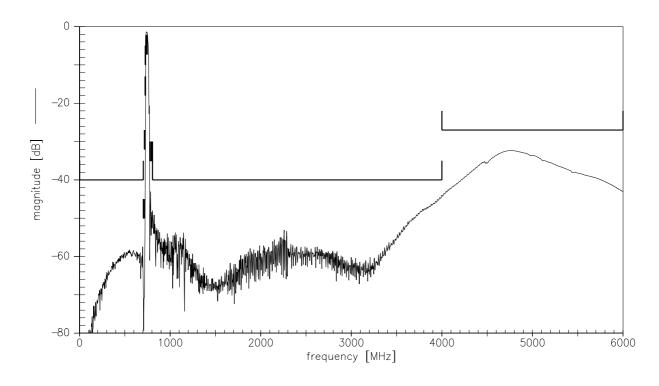
710.0 / 740.0 MHz

Data sheet

Frequency Response ANT-TX Wide Band



Frequency Response ANT-RX Wide Band



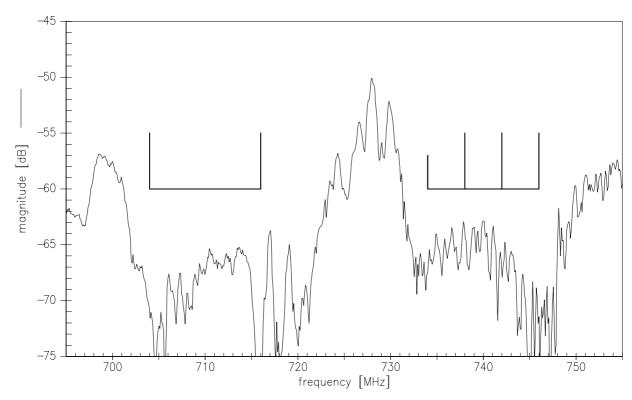


SAW Components B8628
SAW Duplexer 710.0 / 740.0 MHz

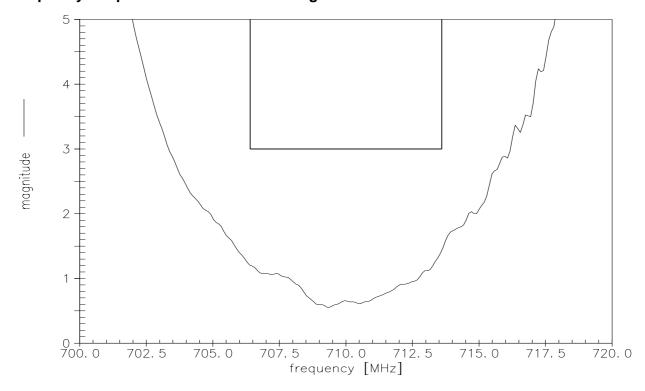
Data sheet



Frequency Response TX-RX: isolation



Frequency Response TX: Error Vector Magnitude



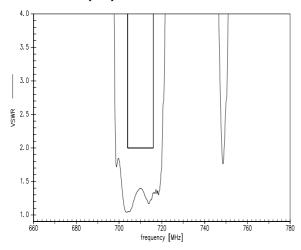


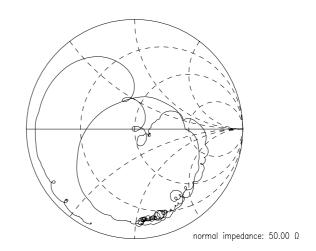
SAW Components B8628 SAW Duplexer 710.0 / 740.0 MHz

Data sheet

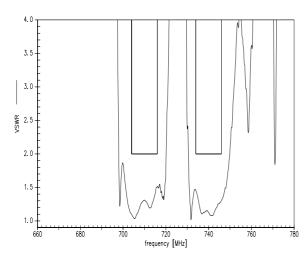


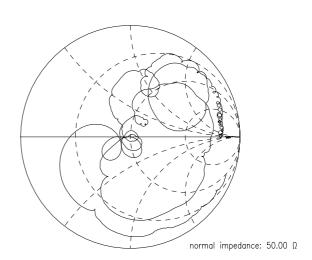
S11 VSWR (TX)



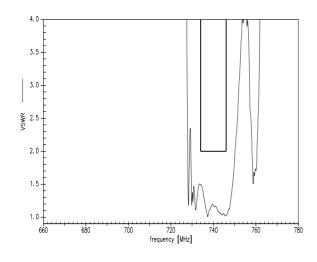


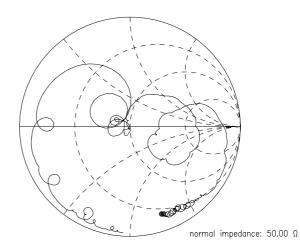
S22 VSWR (ANT)





S33 VSWR (RX)







SAW Components	B8628
SAW Duplexer	710.0 / 740.0 MHz

Data sheet



References

Туре	B8628
Ordering code	B39741B8628P810
Marking and package	C61157-A8-A93
Packaging	F61074-V8259-Z000
Date codes	L_1126
S-parameters	B8628_NB.s4p B8628_WB.s4p
Soldering profile	S_6001
RoHS compatible	RoHS-compatible means that products are compatible with the requirements according to Art. 4 (substance restrictions) of Directive 2011/65/EU of the European Parliament and of the Council of June 8 th , 2011, on the restriction of the use of certain hazardous substances in electrical and electronic equipment ("Directive") with due regard to the application of exemptions as per Annex III of the Directive in certain cases.
Moldability	Before using in overmolding environment, please contact your EPCOS sales office.
Matching coils	See Inductor pdf-catalog http://www.tdk.co.jp/tefe02/coil.htm#aname1 and Data Library for circuit simulation http://www.tdk.co.jp/etvcl/index.htm

For further information please contact your local EPCOS sales office or visit our webpage at www.epcos.com.

Published by EPCOS AG Systems, Acoustics, Waves Business Group P.O. Box 80 17 09, 81617 Munich, GERMANY

© EPCOS AG 2015. This brochure replaces the previous edition.

For questions on technology, prices and delivery please contact the Sales Offices of EPCOS AG or the international Representatives.

Due to technical requirements components may contain dangerous substances. For information on the type in question please also contact one of our Sales Offices.



The following applies to all products named in this publication:

- Some parts of this publication contain statements about the suitability of our products for certain areas of application. These statements are based on our knowledge of typical requirements that are often placed on our products in the areas of application concerned. We nevertheless expressly point out that such statements cannot be regarded as binding statements about the suitability of our products for a particular customer application. As a rule, EPCOS is either unfamiliar with individual customer applications or less familiar with them than the customers themselves. For these reasons, it is always ultimately incumbent on the customer to check and decide whether an EPCOS product with the properties described in the product specification is suitable for use in a particular customer application.
- 2. We also point out that in individual cases, a malfunction of electronic components or failure before the end of their usual service life cannot be completely ruled out in the current state of the art, even if they are operated as specified. In customer applications requiring a very high level of operational safety and especially in customer applications in which the malfunction or failure of an electronic component could endanger human life or health (e.g. in accident prevention or life-saving systems), it must therefore be ensured by means of suitable design of the customer application or other action taken by the customer (e.g. installation of protective circuitry or redundancy) that no injury or damage is sustained by third parties in the event of malfunction or failure of an electronic component.
- 3. The warnings, cautions and product-specific notes must be observed.

from the foregoing for customer-specific products.

- 4. In order to satisfy certain technical requirements, some of the products described in this publication may contain substances subject to restrictions in certain jurisdictions (e.g. because they are classed as hazardous). Useful information on this will be found in our Material Data Sheets on the Internet (www.epcos.com/material). Should you have any more detailed questions, please contact our sales offices.
- 5. We constantly strive to improve our products. Consequently, the products described in this publication may change from time to time. The same is true of the corresponding product specifications. Please check therefore to what extent product descriptions and specifications contained in this publication are still applicable before or when you place an order. We also reserve the right to discontinue production and delivery of products. Consequently, we cannot guarantee that all products named in this publication will always be available. The aforementioned does not apply in the case of individual agreements deviating
- 6. Unless otherwise agreed in individual contracts, all orders are subject to the current version of the "General Terms of Delivery for Products and Services in the Electrical Industry" published by the German Electrical and Electronics Industry Association (ZVEI).
- 7. The trade names EPCOS, Alu-X, CeraDiode, CeraLink, CeraPad, CeraPlas, CSMP, CSSP, CTVS, DeltaCap, DigiSiMic, DSSP, ExoCore, FilterCap, FormFit, LeaXield, MiniBlue, MiniCell, MKD, MKK, MotorCap, PCC, PhaseCap, PhaseCube, PhaseMod, PhiCap, PQSine, SIFERRIT, SIFI, SIKOREL, SilverCap, SIMDAD, SiMic, SIMID, SineFormer, SIOV, SIP5D, SIP5K, TFAP, ThermoFuse, WindCap are trademarks registered or pending in Europe and in other countries. Further information will be found on the Internet at www.epcos.com/trademarks.