

SAW Components

SAW filter

Series/type: B5139

Ordering code: B39262B5139U410

Date: June 18, 2013

Version: 2.2

EPCOS AG is a TDK Group Company.

[©] EPCOS AG 2015. Reproduction, publication and dissemination of this publication, enclosures hereto and the information contained therein without EPCOS' prior express consent is prohibited.



SAW Components B5139

SAW filter 2593.0 MHz

Data sheet



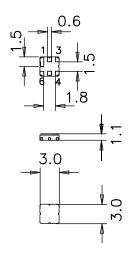
Application

- Low-loss RF filter for WiMAX application
- Low amplitude ripple
- \blacksquare Matching network required for operation at 50 Ω
- Usable passband 50 MHz
- Unbalanced to Unbalanced operation



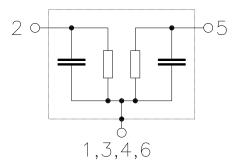
Features

- Package size 3.0 x 3.0 x 1.1 mm³
- Package code DCC6C
- RoHS compatible
- Approximate weight 0.037 g
- Package for Surface Mount Technology (SMT)
- Ni, gold-plated terminals
- Electrostatic Sensitive Device (ESD)
- Moisture Sensitivity Level 1
- Filter surface passivated



Pin configuration

- 2 Input
- 5 Output
- 1,3,4,6 To be grounded





SAW Components B5139

SAW filter 2593.0 MHz

Data sheet SMD

Characteristics

Temperature range for specification: $T = -40 \,^{\circ}\text{C}$ to +85 $^{\circ}\text{C}$

Terminating source impedance: $Z_S = 50\Omega$ with matching network Terminating load impedance: $Z_L = 50\Omega$ with matching network

	min.	typ. @ 25 °C	max.	
Center frequency f _C	_	2593.0	_	MHz
$\begin{array}{cccccccccccccccccccccccccccccccccccc$	K	2.4	2.5	-ID
Amplitude ripple (p-p) $\Delta \alpha$		2.4	3.5	dB
2568.0 2618.0 MHz	_	1.0	1.5	dB
Input VSWR				
2568.0 2618.0 MHz	_	1.7	2.1	
Output VSWR				
2568.0 2618.0 MHz	-	1.5	2.1	
Attenuation α				
10.0 2450.0 MHz	20.0	30.0	_	dB
2450.0 2500.0 MHz	25.0	27.0	_	dB
2500.0 2525.0 MHz	11.0	13.0	_	dB
2662.0 2670.0 MHz	10.0	24.0	_	dB
2670.0 2690.0 MHz	17.0	31.0	_	dB
2690.0 3500.0 MHz	25.0	27.0	_	dB
3500.0 4000.0 MHz	25.0	38.0	_	dB



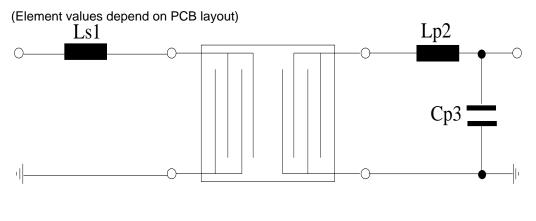
SAW Components	B5139
SAW filter	2593.0 MHz
Data sheet	

Maximum ratings

Operable temperature range	Т	-45/+125	°C	
Storage temperature range	T_{stg}	-45/+125	°C	
DC voltage	V_{DC}	6	V	
ESD voltage	V_{ESD}	50 ¹⁾	V	machine model, 10 pulses
Input power				
2568.0 2618MHz	P_{IN}	14	dBm	CW, 10K hours, 85°C
		13.5	dBm	CW, 20K hours, 85°C
		10.0	dBm	CW, 100K hours, 85°C

¹⁾ acc. to JESD22-A115B (machine model), 10 negative & 10 positive pulses.

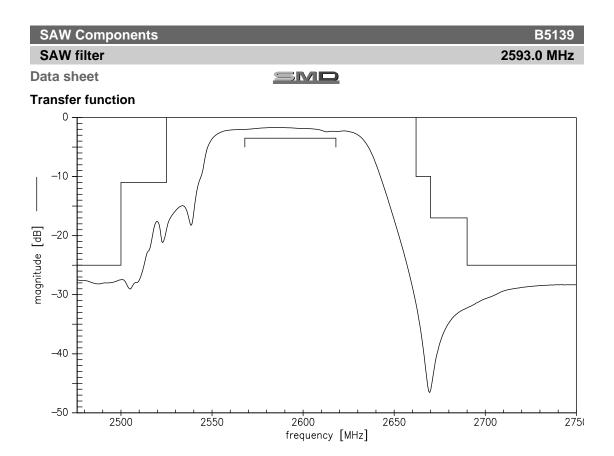
Testing Matching Network



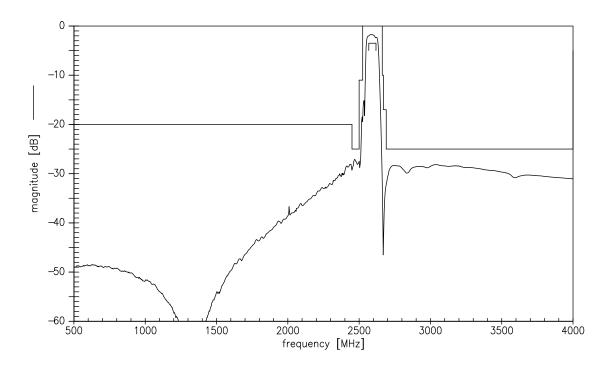
Ls1 = 1.0 nH Lp2 = 1.0nH Cp3 = 1.0pF

Element values depend upon board layout.

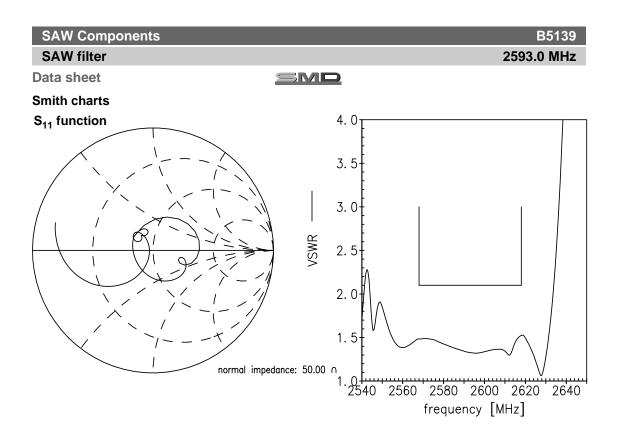


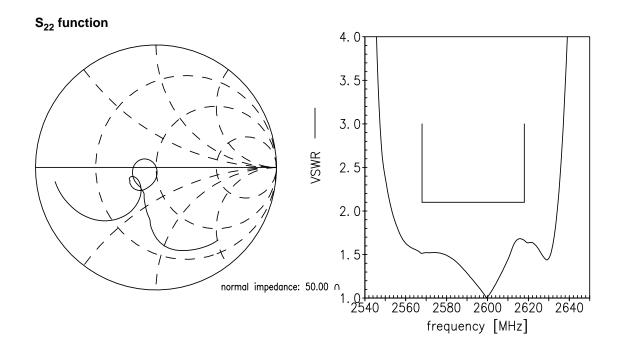


Transfer function (wideband)











SAW Components		B5139
SAW filter		2593.0 MHz
Data sheet	SMD	

References

Туре	B5139
Ordering code	B39262B5139U410
Marking and package	C61157-A8-A67
Packaging	F61074-V8168-Z000
Date codes	L_1126
S-parameters	B5139_NB.s2p B5139_WB.s2p see file header for port/pin assignment table
Soldering profile	S_6001
RoHS compatible	RoHS-compatible means that products are compatible with the requirements according to Art. 4 (substance restrictions) of Directive 2011/65/EU of the European Parliament and of the-Council of June 8th, 2011,on the restriction of the use of certain hazardous substances in electrical and electronic equipment ("Directive") with due regard to the application of exemptions as per Annex III of the Directive in certain cases.
Matching coils	See Inductor pdf-catalog http://www.tdk.co.jp/tefe02/coil.htm#aname1 and Data Library for circuit simulation http://www.tdk.co.jp/etvcl/index.htm for a large variety of matching coils.

For further information please contact your local EPCOS sales office or visit our webpage at www.epcos.com.

Published by EPCOS AG Surface Acoustic Wave Components Division P.O. Box 80 17 09, 81617 Munich, GERMANY

© EPCOS AG 2013. This brochure replaces the previous edition.

For questions on technology, prices and delivery please contact the Sales Offices of EPCOS AG or the international Representatives.

Due to technical requirements components may contain dangerous substances. For information on the type in question please also contact one of our Sales Offices.



Important notes

The following applies to all products named in this publication:

- Some parts of this publication contain statements about the suitability of our products for certain areas of application. These statements are based on our knowledge of typical requirements that are often placed on our products in the areas of application concerned. We nevertheless expressly point out that such statements cannot be regarded as binding statements about the suitability of our products for a particular customer application. As a rule, EPCOS is either unfamiliar with individual customer applications or less familiar with them than the customers themselves. For these reasons, it is always ultimately incumbent on the customer to check and decide whether an EPCOS product with the properties described in the product specification is suitable for use in a particular customer application.
- We also point out that in individual cases, a malfunction of electronic components or failure before the end of their usual service life cannot be completely ruled out in the current state of the art, even if they are operated as specified. In customer applications requiring a very high level of operational safety and especially in customer applications in which the malfunction or failure of an electronic component could endanger human life or health (e.g. in accident prevention or life-saving systems), it must therefore be ensured by means of suitable design of the customer application or other action taken by the customer (e.g. installation of protective circuitry or redundancy) that no injury or damage is sustained by third parties in the event of malfunction or failure of an electronic component.
- The warnings, cautions and product-specific notes must be observed.
- In order to satisfy certain technical requirements, some of the products described in this publication may contain substances subject to restrictions in certain jurisdictions (e.g. because they are classed as hazardous). Useful information on this will be found in our Material Data Sheets on the Internet (www.epcos.com/material). Should you have any more detailed questions, please contact our sales offices.
- We constantly strive to improve our products. Consequently, the products described in this publication may change from time to time. The same is true of the corresponding product specifications. Please check therefore to what extent product descriptions and specifications contained in this publication are still applicable before or when you place an order. We also reserve the right to discontinue production and delivery of products. Consequently, we cannot guarantee that all products named in this publication will always be available. The aforementioned does not apply in the case of individual agreements deviating from the foregoing for customer-specific products.
- Unless otherwise agreed in individual contracts, all orders are subject to the current version of the "General Terms of Delivery for Products and Services in the Electrical Industry" published by the German Electrical and Electronics Industry Association (ZVEI).
- The trade names EPCOS, BAOKE, Alu-X, CeraDiode, CeraLink, CSMP, CSSP, CTVS, 7. DeltaCap, DigiSiMic, DSSP, FilterCap, FormFit, MiniBlue, MiniCell, MKD, MKK, MLSC, MotorCap, PCC, PhaseCap, PhaseCube, PhaseMod, PhiCap, SIFERRIT, SIFI, SIKOREL, SilverCap, SIMDAD, SiMic, SIMID, SineFormer, SIOV, SIP5D, SIP5K, ThermoFuse, WindCap are trademarks registered or pending in Europe and in other countries. Further information will be found on the Internet at www.epcos.com/trademarks.