

December 2017

Inductors for decoupling circuits

Soft termination

KLZ-HR series (for automotive)

KLZ1608-HR type

KLZ1608-HR

1608 [0603 inch]*

* Dimensions code JIS[EIA]

⊗TDK

REMINDERS FOR USING THESE PRODUCTS

Before using these products, be sure to request the delivery specifications.

SAFETY REMINDERS

Please pay sufficient attention to the warnings for safe designing when using these products.

 The storage period is less than 12 months. Be sure to follow th or less). If the storage period elapses, the soldering of the terminal election 	e storage conditions (Temperature: 5 to 40°C, Humidity: 10 to 75% RH					
Do not use or store in locations where there are conditions such as gas corrosion (salt, acid, alkali, etc.).						
\bigcirc Before soldering, be sure to preheat components.	ure difference between the solder temperature and chip temperature					
 Soldering corrections after mounting should be within the range If overheated, a short circuit, performance deterioration, or lifes 	-					
When embedding a printed circuit board where a chip is mount the overall distortion of the printed circuit board and partial distortion	ed to a set, be sure that residual stress is not given to the chip due to ortion such as at screw tightening portions.					
 Self heating (temperature increase) occurs when the power is t design. 	urned ON, so the tolerance should be sufficient for the set thermal					
Carefully lay out the coil for the circuit board design of the non- A malfunction may occur due to magnetic interference.	magnetic shield type.					
\bigcirc Use a wrist band to discharge static electricity in your body thro	bugh the grounding wire.					
O Do not expose the products to magnets or magnetic fields.						
\bigcirc Do not use for a purpose outside of the contents regulated in th	e delivery specifications.					
equipment, industrial robots) under a normal operation and use The products are not designed or warranted to meet the require quality require a more stringent level of safety or reliability, or w society, person or property.	er equipment, personal equipment, office equipment, measurement					
 (1) Aerospace/Aviation equipment (2) Transportation equipment (electric trains, ships, etc.) (3) Medical equipment (4) Power-generation control equipment (5) Atomic energy-related equipment (6) Seabed equipment (7) Transportation control equipment 	 (8) Public information-processing equipment (9) Military equipment (10) Electric heating apparatus, burning equipment (11) Disaster prevention/crime prevention equipment (12) Safety equipment (13) Other applications that are not considered general-purpose applications 					

INDUCTORS

Inductors for decoupling circuits

Soft termination

Product compatible with RoHS directive Halogen-free Compatible with lead-free solders AEC-Q200

Overview of KLZ1608-HR type

FEATURES

- The KLZ Series include inductors for decoupling circuits that have top-class DC superimposition characteristics and low DC resistance.
 They are compatible with wide frequency band noise, from low to high frequency.
- O Guide electric property resin absorbs external stress, and mechanical stress, resistance force to thermal shock is improved.
- O Easing by conductive resin thermal stress, and respond for High-temperature environment of 150 °C, too.

APPLICATION

Automotive equipment, smart phones, tablet terminals, note PCs, various modules such as camera modules, DSCs, video games, portable memory audio devices, navigation systems, PNDs, WLANs, SSDs

PART NUMBER CONSTRUCTION

k	ίLΖ		1608	Α		HR	1F	RO		W		Т	D2	5
	eries name			Product internal code	Spe	ecifications (Grade)	Induc (µ		Cha	racteristic type	Pac	kaging style	Inter cod	
		1608	1.6×0.8×0.8	A	HR	Soft termination	1R0	1	w	Large current type	т	Taping	D2:	5
		· · · ·		М			100	10						

OPERATING TEMPERATURE RANGE, PACKAGE QUANTITY, PRODUCT WEIGHT

	Temperat	ure range	Package quantity	Individual weight
Туре	Operating temperature* (°C)	Storage temperature** (°C)	(pieces/reel)	(mg)
KLZ1608-HR	–55 to +150	-55 to +150	4000	4

* Operating temperature range includes self-temperature rise.

** The Storage temperature range is for after the circuit board is mounted.

RoHS Directive Compliant Product: See the following for more details.https://product.tdk.com/info/en/environment/rohs/index.html

O Halogen-free: Indicates that CI content is less than 900ppm, Br content is less than 900ppm, and that the total CI and Br content is less than 1500ppm.

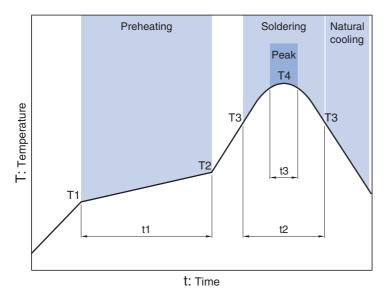
Please be sure to request delivery specifications that provide further details on the features and specifications of the products for proper and safe use. Please note that the contents may change without any prior notice due to reasons such as upgrading.

公TDK

(4/10)

KLZ1608-HR type

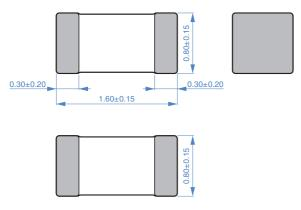
RECOMMENDED REFLOW PROFILE



Preheatin	g		Soldering	I	Peak	
Temp.		Time	Temp.	Time	Temp.	Time
T1	T2	t1	Т3	t2	T4	t3
150°C	180°C	60 to 120s	230°C	30 to 60s	250 to 260°C	10s max.

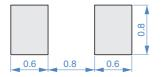
KLZ1608-HR type

SHAPE & DIMENSIONS



Dimensions in mm

RECOMMENDED LAND PATTERN



Dimensions in mm

KLZ1608-HR type

ELECTRICAL CHARACTERISTICS

CHARACTERISTICS SPECIFICATION TABLE

Туре	L		L measuring	conditions	DC resistance	Isat*1	Itemp*2	Part No.
			Frequency	Current				
	(µH)	Tolerance	(MHz)	(mA)	(Ω)±30%	(mA)	(mA)	
	1.00	±20%	10	1.0	0.15	190	600	KLZ1608AHR1R0WTD25
Lorgo	2.20	±20%	10	1.0	0.25	130	500	KLZ1608AHR2R2WTD25
Large current	4.70	±20%	2	0.1	0.50	120	350	KLZ1608MHR4R7WTD25
	10.0	±20%	2	0.1	1.05	90	250	KLZ1608MHR100WTD25
	22.0	±20%	2	0.1	2.40	55	150	KLZ1608MHR220WTD25

*1 Current assumed when inductance ratio has decreased by 50% max..

 $^{\ast 2}$ Current assumed when temperature has risen to 20°C max. (reference value).

Operating temperature environment at this time: 130°C max.

O Measurement equipment

Measurement item	Product No.	Manufacturer
L	4294A+16034G	Keysight Technologies
DC resistance	Type-7561	Yokogawa

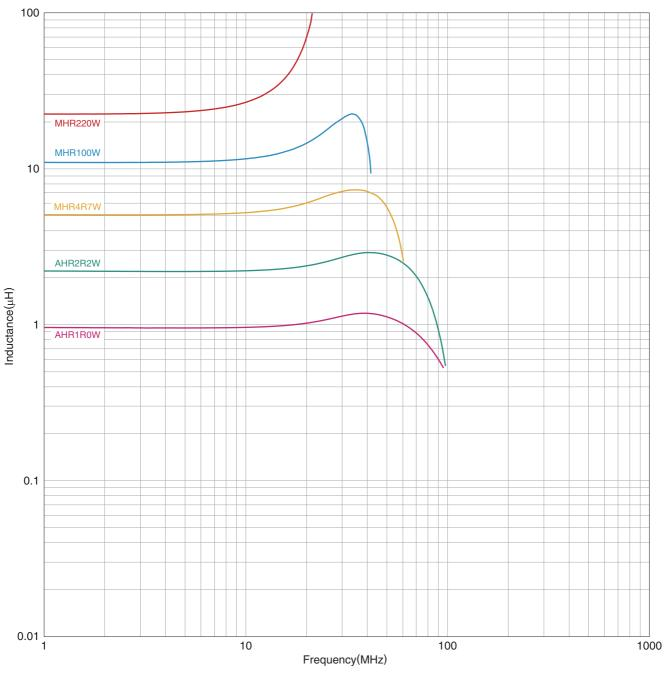
* Equivalent measurement equipment may be used.

(7/10)

KLZ1608-HR type

ELECTRICAL CHARACTERISTICS

L FREQUENCY CHARACTERISTICS GRAPH



 \bigcirc Measurement equipment

Product No.	Manufacturer
E4991A+16192A	Keysight Technologies

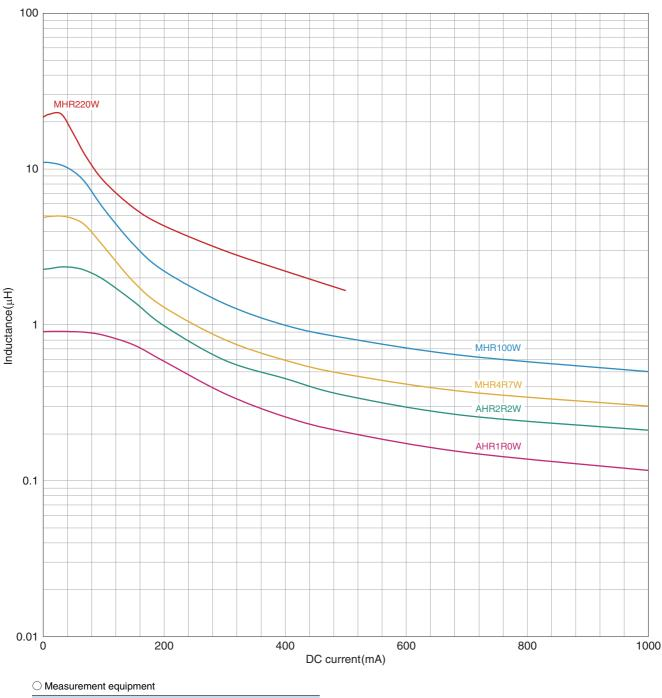
* Equivalent measurement equipment may be used.

(8/10)

KLZ1608-HR type

ELECTRICAL CHARACTERISTICS

□ INDUCTANCE VS. DC BIAS CHARACTERISTICS GRAPH



Product No.	Manufacturer
4291B+16200A+16192A	Keysight Technologies

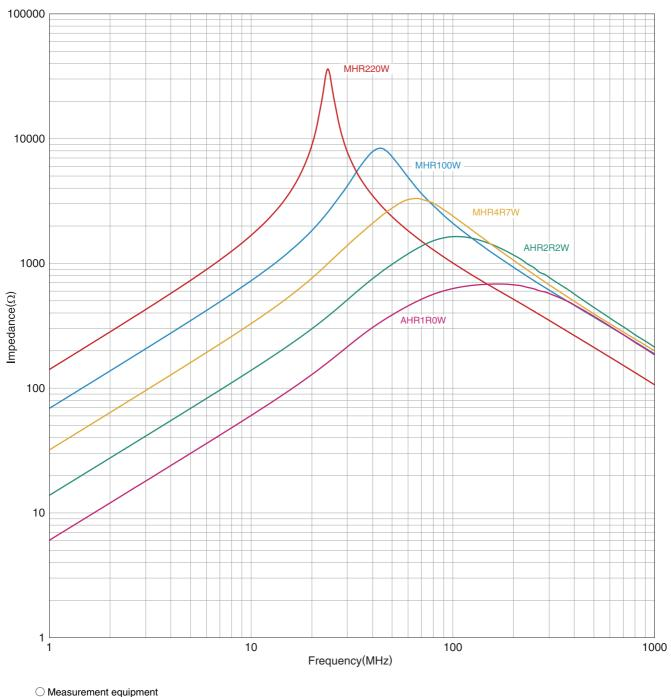
* Equivalent measurement equipment may be used.

(9/10)

KLZ1608-HR type

ELECTRICAL CHARACTERISTICS

□ IMPEDANCE FREQUENCY CHARACTERISTICS GRAPH



Product No.	Manufacturer
E4991A+16192A	Keysight Technologies

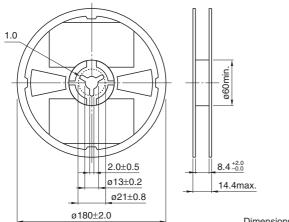
* Equivalent measurement equipment may be used.

(10/10)

KLZ1608-HR type

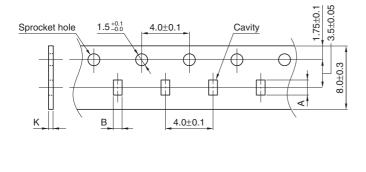
PACKAGING STYLE

REEL DIMENSIONS

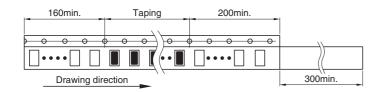


Dimensions in mm

TAPE DIMENSIONS



Туре	А	В	К
KLZ1608-HR	1.9±0.2	1.1±0.2	1.1 max.



Dimensions in mm

Dimensions in mm