

**date** 12/09/2016

page 1 of 4

SERIES: SJ2-2593X-SMT | DESCRIPTION: AUDIO JACK

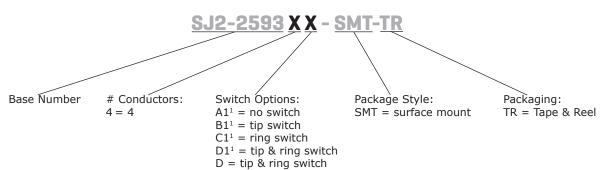
#### **FEATURES**

- gold flash terminal plating
- multiple switch configurations
- low profile design
- reflow solder compatible





# **PART NUMBER KEY**



Note: 1. Additional sleeve contact

# **SPECIFICATIONS**

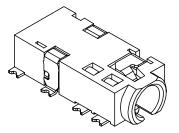
parameter	conditions/description	min	typ	max	units
rated input voltage			12		Vdc
rated input current				1	А
contact resistance <sup>2</sup>	between terminal and mating plug between terminal in a closed circuit			50 30	$m\Omega$
insulation resistance	at 500 Vdc	100			МΩ
voltage withstand	for 1 minute			500	Vac
insertion/withdrawal force		0.3		3	kg
operating temperature		-25		85	°C
life	at a rate of 24 cycles/minute	5,000		cycles	
flammability rating	UL94V-0				
RoHS	2011/65/EU				

Note:

- 2. When measured at a current of less than 100 mA/1 kHz
- 3. All specifications measured at 10~35°C, humidity at 45~85%, under standard atmospheric pressure, unless otherwise noted.

### **MECHANICAL DRAWING**

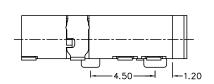
units: mm tolerance:  $X.X \pm 0.2 \text{ mm}$  $X.XX \pm 0.10 mm$  $X.XXX \pm 0.050 mm$ PCB: ±0.05 mm

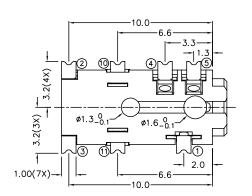


SJ2-25934A1-SMT

NΡ

	MATERIAL	PLATING	
terminal 1	copper alloy	gold flash	
terminal 2	copper alloy	gold flash	
terminal 3	copper alloy	gold flash	
terminal 4	copper alloy	gold flash	
terminal 5	copper alloy	gold flash	
terminal 10	copper alloy	gold flash	
terminal 11	copper alloy	gold flash	
plastic	PA10T		

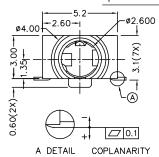


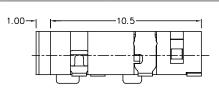


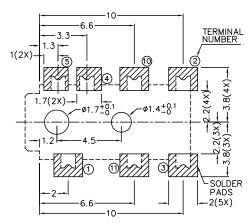
Model No.

10

11







Recommended PCB Layout Top View

SJ2-25934D-SMT

sleeve tip ring 1 ring 2 NP

tip switch

ring 1 switch

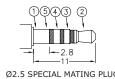
-0 1 -04 -03 -011

-010

SJ2-25934D1-SMT

tip switch

ring 1 switch



IJG	Schematic	01 04 03 03 02 05	0 1 0 4 0 3 0 3 0 10 0 2 0 5	0 1 0 4 0 3 0 11 0 12 0 5	0 1 0 4 0 3 0 3 0 11 0 10 0 2 0 5	
	PIN					
	1	sleeve	sleeve	sleeve	sleeve	
	2	tip	tip	tip	tip	
	3	ring 1	ring 1	ring 1	ring 1	
	4	ring 2	ring 2	ring 2	ring 2	
	5	sleeve	sleeve	sleeve	sleeve	

SJ2-25934C1-SMT

NP

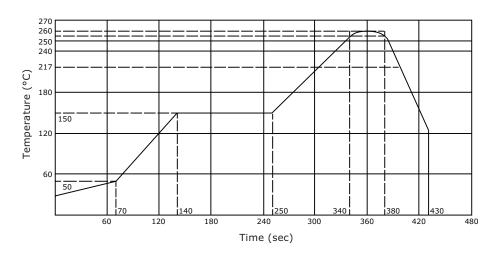
ring 1 switch

SJ2-25934B1-SMT

tip switch

# **SOLDERABILITY**

parameter	conditions/description	min	typ	max	units
reflow soldering	see reflow profile	255	260	265	°C

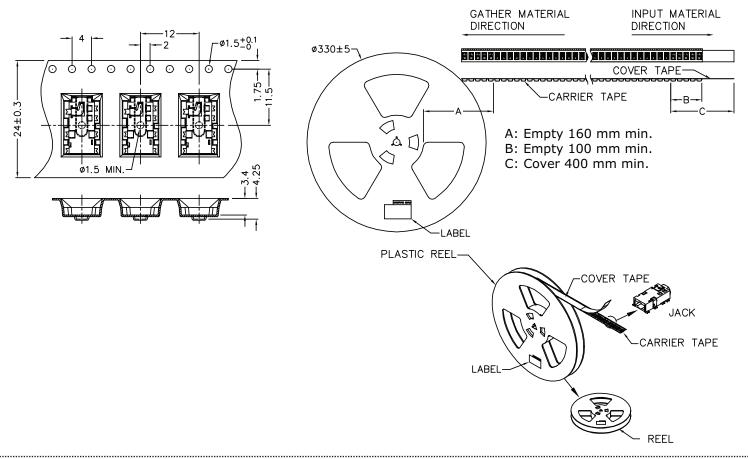


# **PACKAGING**

units: mm

Reel Size: Ø330 mm

Reel QTY: 1,200 pcs per reel



### **REVISION HISTORY**

rev.	description	date
1.0	initial release	12/09/2016

The revision history provided is for informational purposes only and is believed to be accurate.



Headquarters 20050 SW 112th Ave. Tualatin, OR 97062 800.275.4899

Fax 503.612.2383 cui.com techsupport@cui.com

CUI offers a one (1) year limited warranty. Complete warranty information is listed on our website.

CUI reserves the right to make changes to the product at any time without notice. Information provided by CUI is believed to be accurate and reliable. However, no responsibility is assumed by CUI for its use, nor for any infringements of patents or other rights of third parties which may result from its use.